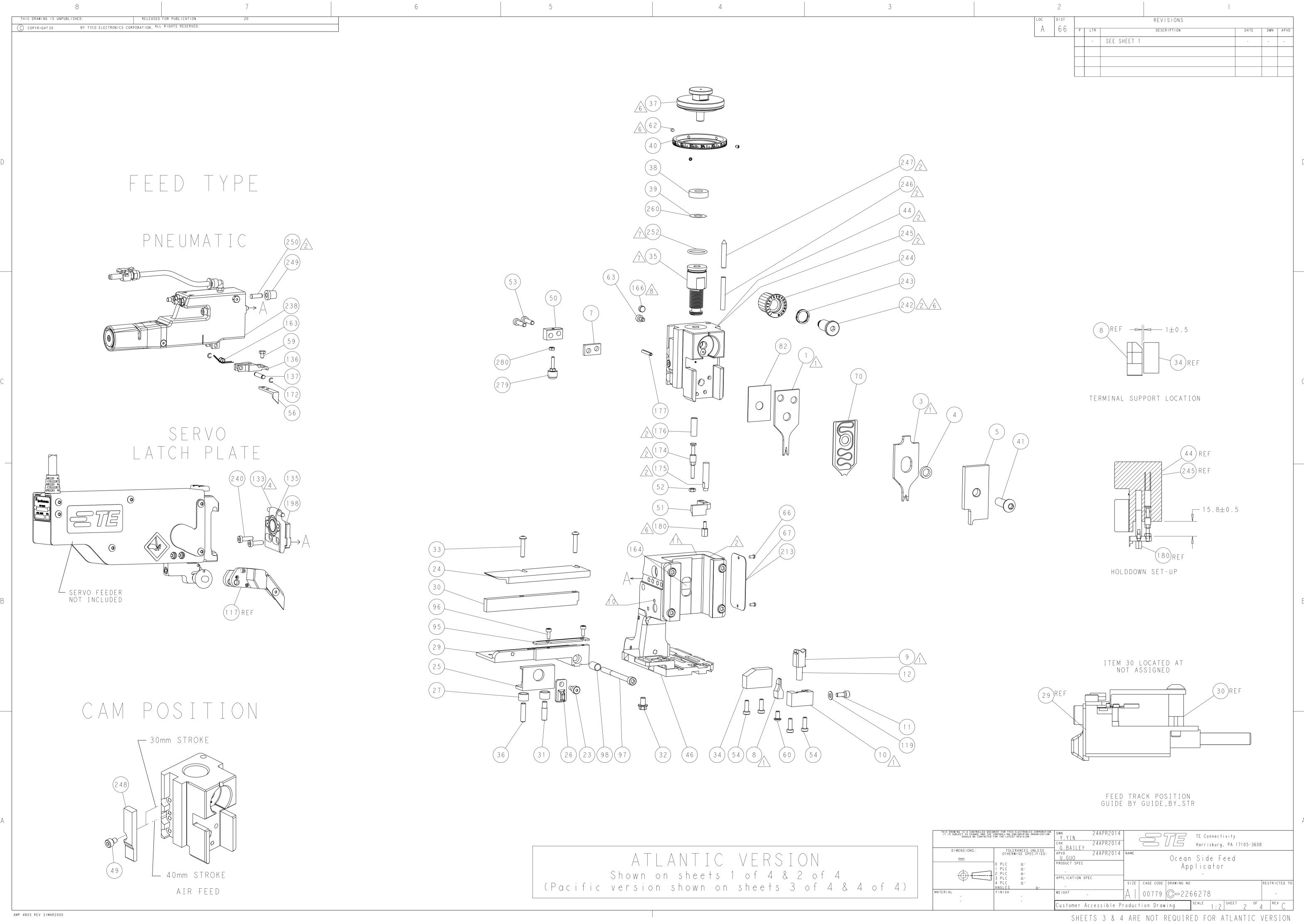
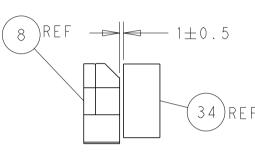
	THIS DRAWING IS UNPUBLISHED.	RELEASE	D FOR PUBLICATION	7 20			6		5			4			3
	C COPYRIGHT 20 BY TYCO E ATLANTIC VERSION	LECTRONICS CORPORATION. A	ALL RIGHTS RESERVED.							APPLIC	CATOR STYLE CONV	/ERSION CHAR	T		
	TERMINATOR INTERFACE ADAPTER	PART NUMBER	REVISION	DESCRIPTION		FEED TYPE	CONVERT	ТО				NUMBERS REQU			
		2266278-2	C	FINE CRIMP HEIGHT	ADJUST	PNEUMATIC	- SERVO LATCH SMART APPL		- 2119951-1 2161326-1		- 8-2266278-5 8-2266278-4	- 1901094-3 -	- 1 - 1 7 5 2 3 5 4 - 6 -	- 2168400-6 (QUA -	NTITY 2)
		2266278-5	С	FINE CRIMP HEIGHT	ADJUST	SERVO LATCH PLATE	- PNEUMATIC	FEED	- 2119950-1	- 1 3 3 8 6 8 5 - 1	- 5 - 18022 - 5	- 2119641-1	- 2119799-1	- 2063440-	- 1
		2266278-6	С	NON-CRIMP HEIGHT	ADJUST Z	SERVO 4 LATCH PLATE/12	-		-	-		-		-	
D		2266278-7 7-2266278-7	C 7 C	FINE CRIMP HEIGHT CRIMP TOOLING		- NONE			-	-		-	-	-	
D															
	APPLICATOR CRIMP SIZE	DATA Type	-												
	WIRE         1.07 mm         E.0           INSUL         1.27 mm         E.0	42] F													
	APPLICATOR INSTRUC 408-10389	TIONS													
	TERMINAL DATA: TE	ΤΕΡΜΙΝΔΙ	TF	CRIMP SPECIFICATION	N T F	RMINAL DATA: TE	TFRMINAL	TF	CRIMP SPEC	IFICATION					
	TERMINAL NAME: NAI	NO TERMINA	Ĺ			RMINAL NAME: NAN WIRE STRIP LENGTH	NO TERMINAL		ON DIAMETER						
	WIRE STRIP LENGT 3.50-3.80 mm [.138150 TERMINAL		,	ION DIAMETER RANGE 30 mm [.037051 IN] -		3.50-3.80 mm [.138-		1	0 mm [.0370						
С	TERMINAL APPLICATION SPECIFICATION	-	-	-	SP	PLICATION	-	-		-					
	TERMINALS APPL	IED	TE TERMI	NAL TE TERMINAL	T	ERMINALS APPLI TE TERMINAL T	ED	TE TERMIN/	<u>11   TF 1</u>	ERMINAL					
		2-1703930-2	2-170393				2177909-3	1 - 2177909		77909-2					
_	WIRE SIZE 0.35mm2 0.	RIMP HEIGH n [INCH] 78+/-0.05 [.03		CRIMP HEIGHT 9 REFERENCE SETTING 9.6											
		10.1 0.00 1.00													
									*WAR	NING					
									$\bigcirc N$	INSTALLA	ATION, SET Re size se <sup>-</sup>		,		
	A RECOMMENDED SF	PARE PARTS				LARGEST WIRE SIZE SETTING. USE OF SETTINGS BELOW MINIMUM REQUIRED CRIMP HEIGHT SETTING WILL CAUSE DAMAGE TO CRIMP TOOLING.									
В	GREASE BEARING														
	3. LUBRICATE DAIL Sheet Supplied	WITH THE APP	PLICATOR.	ED INTO BLANK MEMORY	снір ат										
	ASSEMBLY. SEE PNEUMATIC F SERVO FEED	BELOW FOR PAR EED WITH "SM, WITH "FINE CI	RT NUMBER: ART APPLIC, RIMP HEIGH	ATOR" CONVERSION: 8- T ADJUST": 8-	2266278-4 2266278-5										
	5. ADJUSTMENT OF	WITH "NON-CR The stripper	MAY BE REG	ADJUST": 8- QUIRED WHEN MOVING TH ER APPLICATIONS.	2266278-6 E										
	APPLY PART NUM	MBER 1-23419-	5 LOCTITE		62 & 180. 42.										
	FOR -6 ONLY AP	PLY PART NUME	BER 1-2341	9-5 LOCTITE TO THREAD	S OF ITEM	S 37 & 180.				1         1         1           1         1         1         1	1         1         1803           1         1         8112	42-5 BUMPER	EX, REG M3 , HOLD DOWN	. 2	80 79
	$\land$	166 MUST BE O		RRECTLY IN ORDER TO F	PROPERLY				<u> </u>	- 1 - 1 - 1	21199 1 1 8-210	)84-0 O-RING	ATOR SHIM PACK , .676 ID, .07	) DIA. MAT. 2	60 52 50
	CRIMP HEIGHT F APPLICATOR WAS	REFERENCE SET	TING WAS T T THE FACTO	HE SETTING USED WHEN DRY. ADJUSTMENT MAY B	THE E				-		1 - 21196 1 - 18032 1 - 21196	259-1 BUSHIN	OD, AIR FEED G, FLANGED AM, AIR FEED	. 2	50 49 48
	APPLICATOR WAS QUALIFIED AT THE FACTORY. ADJUSTMENT MAY BE NECESSARY WHEN RUNNING APPLICATOR IN THE FIELD. 10 TERMINAL PITCH NOT COMPATIBLE WITH MECHANICAL FEED. 11 TO CONVERT THE APPLICATOR TO A NON-CARRIER CUTTING STYLE, REMOVE ITEM 13 AND ATTACH TO THE LOCATION ON THE BACK SIDE OF THE HOUSING. REFER TO INSTRUCTION SHEET FOR ADDITIONAL									1 - 1 1 - 1	1         1         21197           1         1         1-222	798-1 DETENT 279-3 SPRING	PIN , COMPRESSION	· 2 · 2	47 46
*										- 1 - 1 1 1 7 7 7	21197 1 1 21190	)82-3 CAM, S	NAIL, INSULATI	ON ADJUSTMENT 2	45 44 TEM
A	INFORMATION.	NG A NON CRIM	IP HEIGHT A	DJUST APPLICATOR (-6	)				- 7	7 - 7 - 6 - 5	5 - 2 - 1 PART	NO	DESCRIPI		T E M NO
	USE SHIMS FROM	1 ITEM 260 TO	ACHIEVE A	NOMINAL SHIM HEIGHT	OF 5.02.						ATLAN <sup>-</sup>	$\Box \subset \forall [$	ERSION	$\backslash$	
						(Pa		nown on she ersion shov	eets 1 o	f 4 & 2	of 4	4)			
	AND ARAS DEV 21MADOOOO													. <b>.</b> . <b>.</b> .	. ,
	AMP 4805 REV 3IMAR2000										I				

							2											
			SE T 2 1 1	UP GA 9599-	UGE	oc A	<sup>DIST</sup> 66	P	LTR			REVISION			DATE	DWN	APVD	_
		l							С	ECR-1	6-012112				29AUG2016	MR	GB	-
																		-
$\land$	_	1	1	1	1	1			9764 9083			R, WAVE Ner, Ins			TO-CRE	ST <sup>.</sup>	243 242	-
6	_	-	2	2	-	-			8400			LOW HEA			16		240	
	-	-	- 1	-	1	-			3440 9740			ED MODU DENTIFIC				•	<u>238</u> 213	-
~	_	-	1	1	-	-		190	1094	- 3	SPACER	R, FEEDE	R			•	198	-
6	-	1	1	1	1	1	1		5235 3111			)FF,HOLD SLOTTED		3.0 X 2	0.0		<u>180</u> 177	
	_	1	1	1	1	1		5 - 2	2280	) - ()	SPRING	G, COMPR	ESSION				176	
	-	1	1	1	1	1			2353 1680			PIN,HOL PIN,HOL					175 174	-
$\wedge$	_	-	-	-	2	-			045- 1969			RETAIN,				NT :	172	-
<u>/8</u>	_	REF	REF	REF	REF	REF			4969			F, RARE ER, MAGN		IGH ENE	KGI		166 164	
	-	-	-	-	1	-			)638			G, FEED Retain, M		/16 X	854	•	163 137	-
	_	-	_	_	1	_	-		9799			R, FEED F			0.04		136	
	-	-	REF 1	REF 1	-	-			NOT 3743			<u>CHIP,</u> FEED LA				-	<u>135</u> 133	-
	_	1	1	1	1	1		1 - 1	8028	3 - 2	WASHER	R, FLAT,	REG M4				119	-
	-	-	REF 1	REF	- 1	- 1	_		9944 2281			FINGER A G, COMPR		,SF		•	<u>117</u> 98	-
	_	1	1	1	1	1		216	8083	8 - 6	SCR, S	SKT HD C	AP, Roh				97	
	-	2	2	2	2	2			8083 9043			SKT HD C STRIP G		S, M3 X	8.0		<u>96</u> 95	-
	_	1	1	1	1	1		455	5888	- 5	SPACER	R, CRIMP	ER				82	-
	-	1	1	1	1	1			9956 9791			SSOR, WI		<u> </u>			71 70	-
	_	1	-	-	1	1		211	9740	) - 1	TAG,ID	DENTIFIC	ATION				67	-
	-	2	2 -	2	2	2			8078 9793			DRIVE, Er, Adju			. 188		<u>66</u> 63	C
6	_	3	-	3	3	3		992	2763	- 5	SCR, S	SET, SOC	, CONE	POINT,	M3 x 4	.0'	62	-
	-	1	1	1	1	1			9383 8022			3HSC, R⊙ HEX HD C					<u>60</u> 59	-
	-	-	-	-	1	1			8685		PAWL,	FEED			1.0		56	-
	-	4	4	4	4	4			8400 8083			LOW HEA Skt hd c					<u>54</u> 53	-
	-	1	1	1	1	1					NUT, H	HEX, REG	, Rohs,				52	-
	-	1	1	1	1	1			<u>2233</u> )753			P <mark>er, sid</mark> R, tonke					<u>51</u> 50	-
	_	-	-	-	1	2			023-			SKT HD C				•	49	-
	-	1	-	1	1	1			9370			CATOR BA			21		46	
	-	1	1	1	1	1			9383			BHSC, Ro			STMENT		41	-
	-	1	-	1	1	1			9645 9957			NUMBERE CATOR SH			SIMENI		39	
$\wedge$	-	1	1	1	1	1			9644			ASHER, P Ad, Atla					38 37	-
<u> </u>	_	1	1	1	1	1			9085 8032			Set, flt			. 0		36	
$\overline{2}$	-	1	-	1	1	1			9092			ADJUSTM RT, TERM					35 34	-
	_	2	2	2	2	2			9383			3HSC, Ro		X 20)			33	В
	-	1	1	1	1	1			1328			AD, FLA bolt G			LONG		32 31	
	_	1	1	1	1	1						R, STRIP		01201			30	
	-	1	1	1	1	1						STRIP G, COMPR					<u>29</u> 27	-
	_	1	1	1	1	1		356	6835	- 1	LEVER,	DRAG R	ELEASE				26	
	_	1	1	1	1	1			3142 0928		DRAG, Strip	TERMINA GUIDE	L			•	25 24	-
	_	1	1	1	1	1		98(	)371	- 4	SCR, S	SKT HD S		0 DIA X	6.0		23	
	-	1	1	1	1	1			2280 900			<mark>), COMPR</mark> SKT HD C		10.0		-	12	-
	_	1	1	1	1	1		211	9805	5 - 1	SHEAR	HOLDER,	FRONT				10	-
$\begin{pmatrix} 1 \\ \end{pmatrix}$	- 1	1	1	1	1	1						NG SHEA COMBIN		[			9 8	-
	-	1	1	1	1	1			) 6 4 1		SPACER						7	1
	-	- 1	- 1	- 1	- 1	- 1		211	- 9757	' - 8	- DEPRES	SSOR, SH	EAR				<u>6</u> 5	-
	-	1	1	1	1	1		3 - 2 3	3801	1 - 8	BLOCK,	CRIMPE	R SPACE				4	-
$\angle 1 $	1	1	1   -	1   –	1   -	1		180	3143	5 - 6	- CRIMPE	ER, INSU	LAIION	)			3	-
1	1	1	1	1	1	1	2	-13	3328	31 - 7	CRIMPE	ER, WIRE	PREMIU	M			1	-
THIS	-77	- 7	- 6	- 5	- 2			PAF	R T 24	NO Apr2014		DES	SCRIP1				ITEM NO	A
				DR TYCO ELEC LING ENGINE LATEST REV			DWN Y.Y СНК G.B.	<u>in</u> Aile`	24	APR2014 APR2014		= 7/		onnectivity isburg, PA		3		
	DIMENSI	ONS:		TOLERAN DTHERWISE		SS IED:	G.B. APVD U.G PRODUC	UO	24.	APR2014	NAME	Ос	ean Sic					1
	$\bigcirc$	)-[	0 PI I PI 2 PI 3 PI	LC :	±- ±- ±- ±-		APPLIC				-		Applic -	ator				
MATERIA	Ψ ι		4 PI 4 ANG FIN	LC : LES	±- ±- ±	-	WEIGHT		•				NG NO	8		RESTR	ICTED TO	1
	-				-				- Acces	sible P	/ / /	0779 (C= n Drawing	SCALE	8 1:2 <sup>Shee</sup>	t OF	 4   R	ev C	-
			1					SH	FFTS	3 8	4 ARF	NOT RE(	, JIITRED		ANTIC	VE	<u> </u>	V

SHEETS 3 & 4 ARE NOT REQUIRED FOR ATLANTIC VERSION



	2													
LOC	DIST			REVISIONS	REVISIONS									
A	66	Ρ	LTR	DESCRIPTION	DATE	DWN	APVD							
L			-	SEE SHEET 1	-	-	-							





C UI E D	MENT FOR TYCO ELECTRONICS CORPORATION CONTROLLING ENGINEENING ORGANIZATION FOR THE LATEST REVISION.	DWN 24APR201 <u>Y.YIN</u> Снк 24APR201 G.BAILEY			16	TE Connectivity Harrisburg, PA 17105-360	8
	TOLERANCES UNLESS OTHERWISE SPECIFIED:	APVD 24APR201 U.GUO	4 NAME		Ocean	Side Feed	
]	0 PLC ±- 1 PLC ±- 2 PLC ±- 3 PLC ±-	PRODUCT SPEC - APPLICATION SPEC			Арр	olicator -	
	4 PLC ±- ANGLES ±-	_	SIZE	CAGE CODE	DRAWING NO		RESTRICTED TO
	FINISH -	WEIGHT _	AI	00779	C-226	56278	-
	-	Customer Accessible	Produc	oduction Drawing SCALE 1:2 SHEE			4 REV C
		SHEETS 3 &	4 AR	e not f	REQUIRE	ED FOR ATLANTIC	VERSION

0	LECTRONICS CORPORATION. ALL	FOR PUBLICATION . RIGHTS RESERVED.	20					ATAD CTVIE AAN		Т	
PACIFIC VERSION TERMINATOR NTERFACE ADAPTER	P A R T N U M B E R	REVISION	DESCRIPTION	FEED TYPE	CONVERT TO		APPLIC	CATOR STYLE CON Part	NUMBERS REQU		
	2 - 2 2 6 6 2 7 8 - 2	С	FINE CRIMP HEIGHT ADJUST	PNEUMATIC	- Servo latch plate	- 2119951-1	-	- 8-2266278-5	- 1901094-3	- 1-1752354-6 2	- 168400-6 (QUANTITY
	2-2266278-5	C	FINE CRIMP HEIGHT ADJUST	SERVO LATCH PLATE 4	SMART APPLICATOR	2161326-1	-	8-2266278-4	-	-	-
	2-2266278-7	C	FINE CRIMP HEIGHT ADJUST	NONE	PNEUMATIC FEED -	- 2119950-1	-	5-18022-5	2119641-2	2119799-1	- 2063440-1
	7-2266278-7	С	CRIMP TOOLING KIT	_	-	_	_	_	_	_	_
APPLICATOR RIMP SIZE WIRE 1.07 mm [.0 NSUL 1.27 mm [.0 PLICATOR INSTRUC 408-10389	TYPE           42]         F           50]         O										
PLICATION ECIFICATION ERMINALS APPL TE TERMINAL	NO TERMINAL H F IN] 114-18858 -	- Insulat	TI ION DIAMETER RANGE 30 mm [.037051 IN] - TE - SE - TE TERMINAL	PPLICATION PECIFICATION ERMINALS APPLIE TE TERMINAL TE	O TERMINAL	IAL TE TER	ANGE INJ MINAL				
	RIMP HEIGHT n [INCH] 78+/-0.05 [.031		CRIMP HEIGHT REFERENCE SETTING 9.6								
RECOMMENDED	SDADE DADTS					;	LARGES BELOW	STALLATION ST WIRE SI MINIMUM R	ZE SETTI EQUIRED	RE DISC, I NG. USE OF CRIMP HEIG IMP TOOLIN	SETTINGS ht setting
<ul> <li>GREASE BEARI</li> <li>CREASE BEARI</li> <li>LUBRICATE DA SHEET SUPPLIN</li> <li>APPLICATOR S ASSEMBLY. PNEUMATIC SERVO FEEN</li> <li>ADJUSTMENT ON APPLICATOR BN</li> <li>APPLY PART NO APPLY PAR</li></ul>	NG SURFACES LI LY PER THE AP D WITH THE AP PECIFIC DATA T SEE BELOW FOR FEED WITH "SM D WITH "FINE C THE STRIPPER TWEEN BENCH A UMBER 1-23419- IMBER 2-23419- DS, GROOVE AND BE ORIENTED CO COUNTER. REFERENCE SET AS QUALIFIED A IN RUNNING APP CH NOT COMPATI HE APPLICATOR 3 AND ATTACH	PLICATOR I PLICATOR. O BE ENTE PART NUME ART APPLIC RIMP HEIGH MAY BE RE ND LEADMAR 5 LOCTITE 6 LOCTITE 6 LOCTITE 0 O-RING O 0RRECTLY I TING WAS T THE FACT LICATOR IN BLE WITH I TO A NON-0 TO THE LOC	RED INTO BLANK MEMORY CHIP AT BER: CATOR" CONVERSION: 8-2266278	- 4 - 5			- 1 1 - 1 1 - 1 1 - 1 1   - 1 1 - 1 1	1       1       18030         1       1       81124         1       1       211978         1       -       211964         1       -       180325         1       -       180325         1       1       211908         1       1       211908         1       1       207976         1       1       211908         -       22       -       21         PART       -       -	2-5       BUMPER,         32-1       FINE AD         40-1       PUSH RO         59-1       BUSHING         79-3       SPRING,         32-3       CAM, SN         54-1       WASHER,         33-1       RETAINE	X, REG M3 HOLD DOWN JUST HEAD ASM, PAC D, AIR FEED , FLANGED COMPRESSION AIL, INSULATION AD WAVE SPRING, CRES R, INSULATION DIAL DESCRIPTION	250 249 246 DJUSTMENT 244 ST-TO-CREST 243 - 242
INFORMATION.	1									ERSION of 4 & 4 o	с л

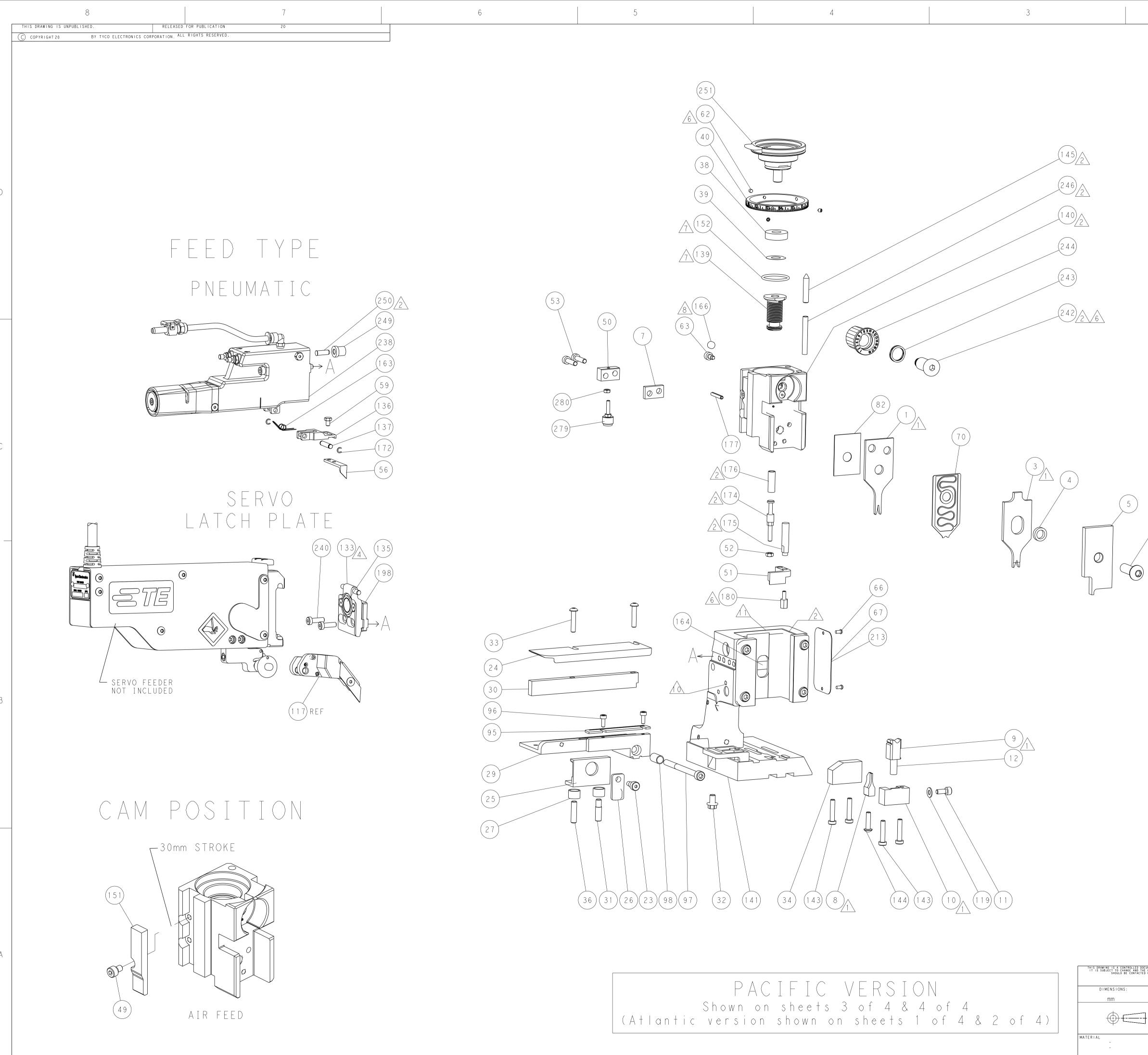
AMP 4805 REV 31MAR2000

mm ATERIAL

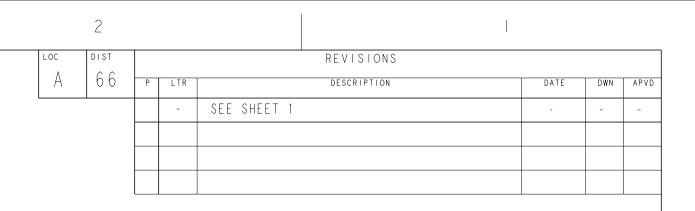
THIS DRAWING IS A CONTROLLED THIS DRAWING IS A CONTROLLED DE IT IS SUBJECT TO CHANGE AND TH SHOULD BE CONTACTE

DIMENSIONS:

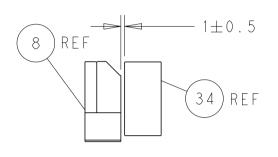
				2		
	JP GA 9599	UGE	A Dc	66 PLTR	REVISIONS DESCRIPTION DATE DW	N APVD
211	5255	_	^		CHEET 1	- APVD
	2	_	_	2168400-6	SUCS LOW LEAD ROUS M5 V 16	
-	-	1	-	2063440-1	SHCS, LOW HEAD, Rohs, M5 X 16	240 238
-	1	-	-	2119740-2	TAG, IDENTIFICATION	213
-	1	- 1	- 1	<u>1901094-3</u> 1-1752354-6	SPACER, FEEDER STANDOFF,HOLD-DOWN	198
1	1	1	1	993111-1	PIN, SLOTTED SPRING 3.0 X 20.0	177
1	1	1	1	5-22280-0	SPRING, COMPRESSION	176
1	1	1	1	1752353-3	GUIDE PIN,HOLDDOWN	173 174
-	-	2	-	21045-3	RING, RETAIN, EXTERN, 3/16 CRESCENT	172
1 REF	1 REF	1 REF	1 REF	<u>994969-1</u> <u>994970-2</u>	MAGNET, RARE EARTH HIGH ENERGY	166
-	-	1	-	240638-1	SPRING, FEED FINGER	163
1	1	1	1	8 - 2 1 0 8 4 - 1	O-RING, .801 ID, .070 DIA. MAT	152
-	- 1	1	-	2119641-2 2119798-2	FEED CAM, AIR FEED	151
1	1	1	1	2079383-8	SCR, BHSC, RoHS (M4 X 16)	143
4	4	4	4	2168400-5	SHCS, LOW HEAD, RoHS, M4 X 20	143
1	1	1	1	<u>2-2119656-2</u> 2119650-1	APPLICATOR BASIC ASSEMBLY, SF RAM, ASIAN STYLE, SIDE FEED	141
1	1	1	1	2119092-2	BOLT, ADJUSTMENT	139
-	-	1	_	3 - 2 3 6 2 7 - 7	PIN, RETAIN, GRVD, 3/16 X .854	137
-	- REF	1		2119799-1 SEE NOTE 4	HOLDER,FEED FINGER, AF	136
-	REF 1	-	-	1633743-1	SERVO FEED LATCH ASM	133
1	1	1	1	1 - 1 8 0 2 8 - 2	WASHER, FLAT, REG M4	1 1 9
-	REF 1	- 1	- 1	2119944-1 1-22281-8	FEED FINGER ASSEMBLY,SF	117
1	1	1	1	2168083-6	SCR, SKT HD CAP, RoHS, M5 X 65	97
2	2	2	2	2168083-1	SCR, SKT HD CAP, RoHS, M3 X 8.0	96
1	1	1	1	1-690438-0	FRONT STRIP GUIDE	95
1	1	1	1	455888-5 2119956-1	SPACER, CRIMPER DOCUMENTATION PACKAGE	82
1	1	1	1	2119791-9	DEPRESSOR, WIRE	70
1	- 2	1	1	2119740-1	TAG, IDENTIFICATION	67
 1	 1	1	<i>∠</i> 1	2168078-1 2119793-1	SCREW, DRIVE, RH, Rohs, 2 x .188 LIMITER, ADJUSTMENT BOLT	66
3	3	3	3	992763-5	SCR, SET, SOC, CONE POINT, M3 x 4.0	62
-	-	1	1	5-18022-5	SCR, HEX HD CAP, M4 X 6.0	<u>59</u> 56
- 2	- 2	2	2	1 3 3 8 6 8 5 - 1 2 1 6 8 0 8 3 - 8	PAWL, FEED SCR, SKT HD CAP, RoHS, M4 X 16	53
1	1	1	1	1 - 5018030 - 0	NUT, HEX, REG, RoHS, M3.5	52
1	1	1	1	<u>4-1722335-3</u> 690753-2	STRIPPER, SIDE FEED	51 50
-	-	1	2	18023-9	SCR, SKT HD CAP M4 X 6.0	49
1	1	1	1	2079383-7	SCR, BHSC, RoHS (M8 X 25)	4 1
1	1	1	1	2119645-1 2119957-1	DISC, NUMBERED FA WIRE ADJUSTMENT ' APPLICATOR SHIM PACK	40
1	1	1	1	2119644-1	RAM WASHER, PRECISION	38
1	1	1	1	2 - 18032 - 5	SCR, SET, FLT POINT M5 X 20.0	36
1	1	1	1	1752356-1 2079383-5	SUPPORT, TERMINAL SCR, BHSC, Rohs (M4 X 20)	34
1	1	1	1	2161328-1	HEX HEAD, FLANGED, M5 x 8mm LONG	32
1	1	1	1	2 - 1 7 2 2 3 3 5 - 1		31
1	1	1	1	1320908-2	SPACER, STRIP GUIDE	30
2	2	2	2	22283-1	SPRING, COMPRESSION	27
1	1	1	1	356835-1	LEVER, DRAG RELEASE	26
1	1	1	1	1803142-1 1320928-2	DRAG, TERMINAL STRIP GUIDE	25
1	1	1	1	980371-4	SCR, SKT HD SHLDR 5.0 DIA X 6.0	23
1	1	1	1	3-22280-3	SPRING, COMPRESSION	12
1	1	1	1	2-519000-1 2119805-1	SCR, SKT HD CAP M4 X 10.0	
1	1	1	1		FLOATING SHEAR, FRONT	9
1	1	1	1	6 - 1 6 3 3 6 2 0 - 7	ANVIL, COMBINATION .	8
1	1	1	1	2 4 0 6 4 1 - 1	SPACER -	6
1	1	1	1	2119757-8	DEPRESSOR, SHEAR	5
1	1	1	1	3-238011-8	BLOCK, CRIMPER SPACER	4
1	1	1	1 -	1803143-6	CRIMPER, INSULATION O	3
1	1	1	1	2-1333281-7	CRIMPER, WIRE PREMIUM '	
- 27	- 2 5	- 2 2	- 21		DESCRIPTION	ITEM
		TRONICS CORF ERING ORGAN		DWN 24APR2014		NO
				Y.YIN снк 24APR2014 G.BAILEY	Harrisburg, PA 17105-3608	
0 PI		ICES UNLE E SPECIF +-		APVD 24APR2014 U.GUO PRODUCT SPEC	_ Ocean Side Feed	
1 PI 2 PI	_C :	±- ±- ±-		- APPLICATION SPEC	Applicator -	
3 PI 4 PI ANGI	_C : _ES	±- ±- ±·	-	-		RICTED TO
FIN	і <b>3</b> П	-		weight _ Customer Accessible F	$A \mid 00779  \bigcirc 2266278$	- Rev C
			[		2 ARE NOT REQUIRED FOR PACIFIC VEF	



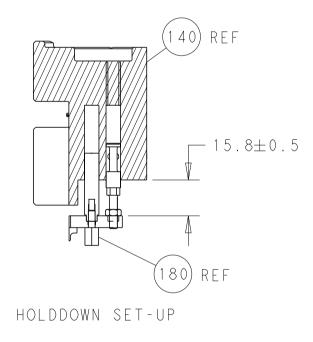
AMP 4805 REV 31MAR2000

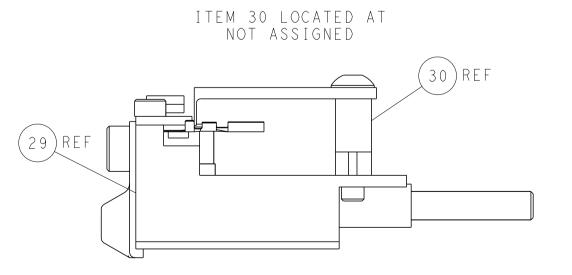












## FEED TRACK POSITION GUIDE BY GUIDE\_BY\_STR

DOCUMENT FOR TYCO ELECTRONICS CORPORATION THE CONTROLLING ENGINEERING ORGANIZATION TED FOR THE LATEST REVISION.		dwn Y.YIN	24APR2014	TE Connectivity								
		снк G.BAILEY	24APR2014	Harrisburg, PA 17105-3608								
	TOLERANCES UNLESS OTHERWISE SPECIFIED:	APVD U.GUO	24APR2014	NAME Ocean Side Feed								
	0 PLC ±- 1 PLC ±- 2 PLC ±-	PRODUCT SPEC					plica					
	3 PLC ±-	- APPLICATION SP	- PPLICATION SPEC									
	4 PLC ±- ANGLES ±-	-		SIZE	CAGE CODE	DRAWING NO				R	ESTRICTED TO	
	FINISH -	WEIGHT	-	A	00779	$\mathbb{C}$ - 22	66278				-	
	-	Customer A	ccessible Pr	oduct	ion Draw	ing	scale 1	:2 SHEET	4	of 4	rev C	
		She	ETS 1 &	2 AF	RE NOT	REQUI	RED F(	OR PAC	CIFIC	) V	ERSION	